

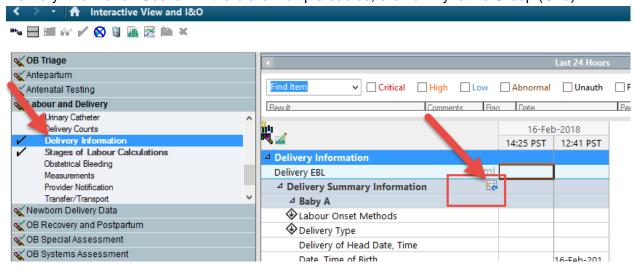


Maternity – Delivery Documentation

This document details the Delivery Documentation to capture the details used within the specified time frame.

Delivery Documentation

- 1. In Interactive View and I&O, go to Labour and Delivery Band
- 2. Click on the relevant sections to document details of the delivery, for example, click on Delivery Information Section. If there are multiple babies, click on Dynamic Group (Grid).



- 3. When documenting Labour Onset Methods, there is Conditional Logic (triangle with and arrow inside) this signifies that when certain responses are selected, eg induced, there will be additional fields that will open up for further documentation.
 - This includes Delivery Type, Vaginal Delivery with forceps and vacuum was selected, prompting further documentation.

Last update: March 26, 2018 1 | 4





WAN	14:25 PST	12:41 PST
Baby A		
◆ Labour Onset Methods	Induced	
Reason for Induction	\Diamond	
♦ Induction Methods	\Diamond	
♦ Delivery Type	Vaginal, fo	
◇ VBAC	♦	
♦ Forceps	♦	
♦ Forceps Type	\Diamond	
♦ Forceps Activity	\Diamond	
Number of Forceps Pulls	\Diamond	
♦ Vacuum	\Diamond	
Number of Vacuum Pulls	\Diamond	
Vacuum Number of Cap Detachments	\Diamond	
♦ Vacuum Total Time of Application	\Diamond	
Delivery of Head Date, Time		
Date, Time of Birth		16-Feb-201
Time Difference from Head to Deliv second		
Maternal Delivery Complications		
Umbilical Cord Description		
Nuchal Cord Times		

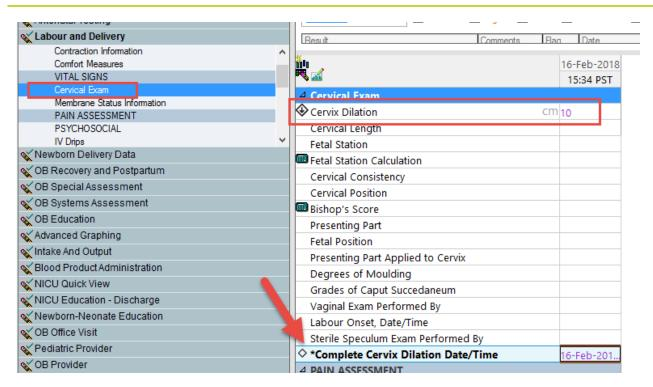
Document Stages of Labour Calculations in the Stages of Labour Calculations Band:

- Ensure you have completed the full cervical dilatation in the field "Cervix Dilation", where the conditional logic opens up and prompts you to document the Complete Cervix Dilatation Date /Time.
- Labour Onset, Date/Time should be documented at this time if not already documented.

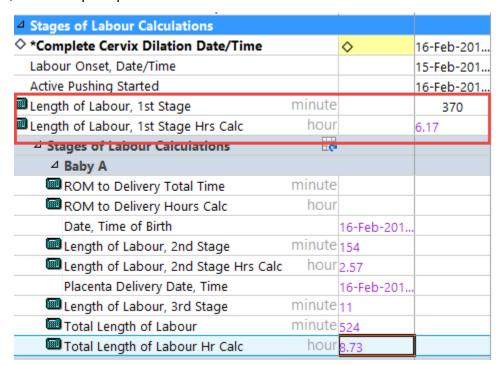
Last update: March 26, 2018 2 | 4







- Document in the Stages of Labour Calculations, Active Pushing Started with Date/Time.
- Double Click on Length of Labour, 1st Stage (calculation in minutes appears).
- Double Click on Length of Labour, 1st Stage (calculation in hours appears).
- Note, the same principle on the remainder calculations remains to document further.

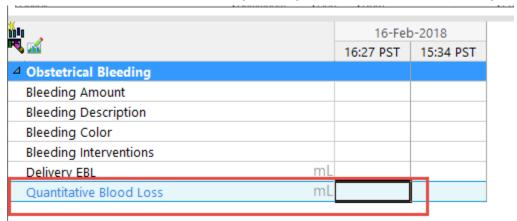






Document Obstetrical Bleeding that occurred in Labour in the Obstetrical Bleeding Section:

• Quantitative Blood Loss has a reference text to further guide on how you obtain the calculation. Click on the blue wording to bring up the reference text, printing is optional.



NOTE: The Delivery information, Cervical Exam, Membrane Status Information, Delivery Counts Sections are Shared with Providers.

Last update: March 26, 2018 4 | 4